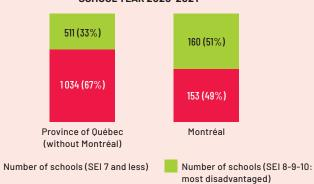
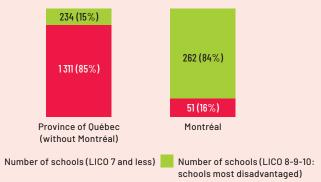
# **STATISTICS 2022-2023**

#### **BREAKDOWN OF PUBLIC ELEMENTARY SCHOOLS IN QUÉBEC** ACCORDING TO THEIR SOCIOECONOMIC ENVIRONMENT INDEX (SEI) SCHOOL YEAR 2020-2021



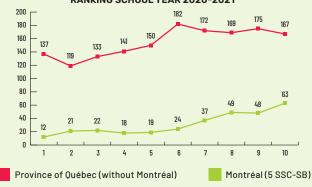
Source: MEQ, PSP, DGSAD, BIA, DIS, Indices défavorisation, production mars 2021

### BREAKDOWN OF PUBLIC ELEMENTARY SCHOOLS IN QUÉBEC ACCORDING TO THEIR LOW INCOME CUT-OFF INDEX (LICO) SCHOOL YEAR 2020-2021



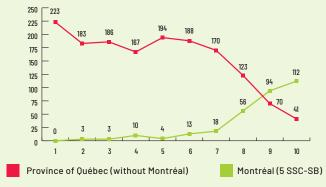
Source: MEQ, PSP, DGSAD, BIA, DIS, Indices défavorisation, production mars 2021

#### BREAKDOWN OF PUBLIC ELEMENTARY SCHOOLS IN QUÉBEC ACCORDING TO THEIR SOCIOECONOMIC ENVIRONMENT INDEX (SEI) RANKING SCHOOL YEAR 2020-2021




Source: MEO, PSP, DGSAD, BIA, DIS, Indices défavorisation, production mars 2021

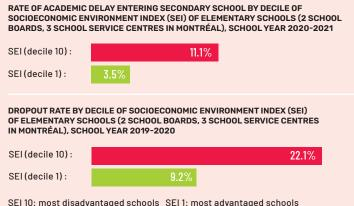
#### BREAKDOWN OF PUBLIC ELEMENTARY SCHOOLS IN QUÉBEC ACCORDING TO THEIR LOW INCOME CUT-OFF INDEX (LICO) **RANKING SCHOOL YEAR 2020-2021**



Source: MEO, PSP, DGSAD, BIA, DIS, Indices défavorisation, production mars 2021

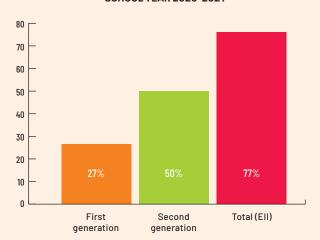
#### RATE OF ACADEMIC DELAY FROM ELEMENTARY CYCLE 2, YEAR 2 BY DECILE OF SOCIOECONOMIC ENVIRONMENT INDEX (SEI) OF ELEMENTARY SCHOOLS (2 SCHOOL BOARDS, 3 SCHOOL SERVICE CENTRES IN MONTRÉAL), SCHOOL YEAR 2020-2021





Source: MEQ, PSP, DGSAD, BIA, DIS, système

PERCENTAGE OF IMMIGRANT STUDENTS IN MONTRÉAL SCHOOLS TARGETED BY AMSFA SCH00L YEAR 2020-2021



The first generation designates those persons born outside of Canada, whereas the second generation designates those who are born in Canada and for whom at least one parent is born outside of Canada.

Source : MEQ, PSP, DGSAD, BIA, DIS, système Charlemagne, données lues au 2022-04-07

## A Montréal School for All - Ministère de l'Éducation